



Taking Care of Grandma

Resources for Senior Citizens and their Caregivers



Jane Canfield

Federal Government Information Coordinator Pontifical Catholic University of Puerto Rico <u>icanfield@pucpr.edu</u>

787-841-2000, ext 1806 787-438-5151



Global information on Aging

https://www.un.org/en/development/desa/population/publications/pdf/ageing/WPA2017_Highlights.pdf

Growth in the number of older persons is a global phenomenon: it is expected that between 2017 and 2050, virtually every country in the world will experience a substantial increase in the size of the population aged 60 years or over

Since 1950-1955, life expectancy at birth has risen by more than 10 years in Northern America, Europe and Oceania, and by close to 25 years in Latin America and the Caribbean






Global information on Aging

https://www.nia.nih.gov/sites/default/files/2017-06/WPAM.pdf

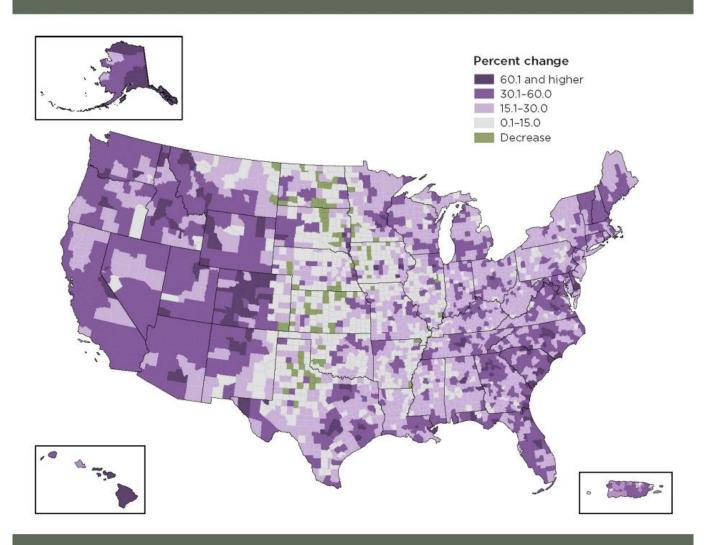
We are aging—not just as individuals or communities but as a world. In 2006, almost 500 million people worldwide were 65 and older. By 2030, that total is projected to increase to 1 billion—1 in every 8 of the earth's inhabitants. Significantly, the mostrapid increases in the 65-and-older population are occurring in developing countries, which will see a jump of 140 percent by 2030

An important feature of population aging is the progressive aging of the older population itself. Over time, more older people survive to even more advanced ages. For research and policy purposes, it is useful to distinguish between the old and the oldest old, often defined as people age 85 and over.



Older and Growing

Percent Change among the 65 and Older Population: 2010 to 2019



Aging in the United States

More than 10,000 people turn 65 every day in the United States.

https://www.hhs.gov/aging/index.html

https://www.census.gov/library/publications/2018/acs/acs-38.html

The Population 65 Years and Older in the United States

The 2016 ACS estimated the number of people in the United States aged 65 and over as 49.2 million. Of them, more than half (28.7 million or 58 percent) were aged 65 to 74. The 75 to 84 age group share of the older population was around 14.3 million or 29 percent—more than double the number and proportion (6.3 million or 13 percent) for those 85 and older

Over one-third each of all male and female grandparents aged 30 and older were caregivers for their coresident grandchildren

The proportions of older men (16 percent) and women (17 percent) that did not complete high school were significantly higher than men (13 percent) and women (12 percent) aged 25 and older (Figure 8). It was highest for the 85 and older group, in which 24 percent of men and 25 percent of women were not high school graduates.

Across all older ages, men were more likely to be caregivers for their coresident grandchildren.




Examples from the CGP

Title Aging in place. Japan case studies /

Format online resource

Internet

Access https://purl.fdlp.gov/GPO/gpo147977



A Changing Nation: Population Projections Under Alternative Immigration Scenarios

Population Estimates and Projections

Current Population Reports

By Sandra Johnson P25-1146

Issued February 2020

INTRODUCTION

Higher international immigration over the next four decades would produce a faster growing, more diverse, and younger population for the United States. In contrast, an absence of migration into the country over this same period would result in a U.S. population that is smaller than the present. Different levels of immigration between now and 2060 could change the projection of the population in that year by as much as 127 million people, with estimates ranging any-

the population aged 65 and older exceeds the share of the population under the age of 18. The timing of this shift, however, will vary depending on the amount of immigration that occurs. High immigration levels will delay this milestone more than a decade relative to scenarios with lower levels of migration.

The 2017 National Projections main series, released in September 2018, present one scenario for the future population.¹ These projections will only hold true if the assumptions about births, deaths, and migrations about births, deaths, and migrations are series as the series of the

Title A changing nation: population projections under alternative

immigration scenarios/

Format online resource

Internet Access

https://purl.fdlp.gov/GPO/gpo134627

Population aging refers to the relatively faster growth of the older population compared to the younger population and the resultant shifts in the age distribution of the population toward older ages. Population aging is commonly measured as an increasing median age or a rising share of the population above a certain age, such as 65.

All Census Bureau demographic surveys and the decennial census collect information about the U.S. older population. Other countries also collect data on the older population through household-based surveys and population and housing censuses.


This section includes data and publications on population aging in both the United States and the world as well as information on older population's characteristics



https://www.census.gov/topics/population/older-aging.html

Story Map – An Aging World: 2020

The An Aging World: 2020 Story Map walks through our aging world and explores how our world looks now and how it may change over the next 30 years. It guides users through a datadriven narrative using map series, text, and infographics.



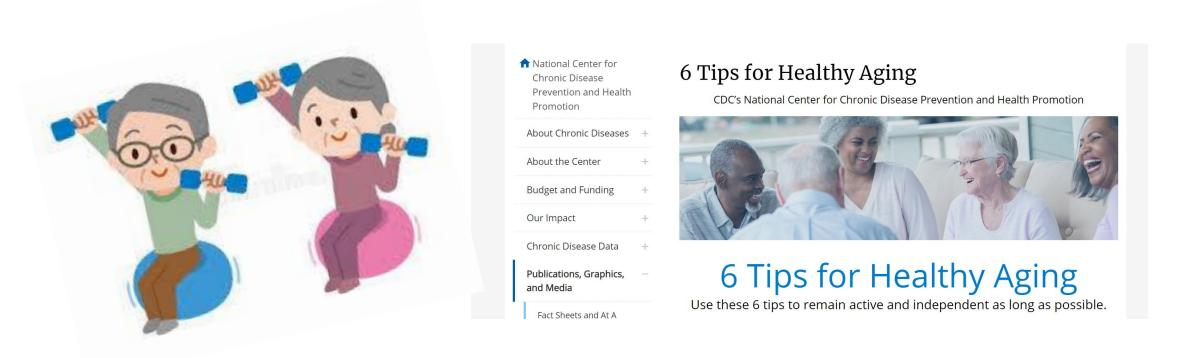
CDC.gov

https://www.cdc.gov/aging/agingdata/data-portal/state-aging-health.html

https://www.cdc.gov/aging/index.html?CDC_AA_refVal=https%3A%2F%2Fwww.cdc.gov%2Faging%2Findex.html

https://www.cdc.gov/aging/caregiving/index.htm

https://www.cdc.gov/chronicdisease/resources/infographic/healthy-aging.htm







Alzheimer's Disease and CDC Healthy Aging Program Home

About Us

BOLD Infrastructure for Alzheimer's Act Summary

Alzheimer's Disease and Related Dementias

Healthy Brain Initiative

Prioridad para la salud pública La salud de los cuidadores está en riesgo. Los cuidadores informales o no

remunerados (como familiares o amigos) son el pilar de los cuidados a largo plazo proporcionados en la casa de las personas. Si bien algunos aspectos de la prestación de cuidados pueden ser gratificantes, los cuidadores también pueden estar en mayor riesgo de tener consecuencias negativas para la salud. Estas podrían incluir estrés, depresión, dificultad para mantener un estilo de vida saludable y mantenerse al día con los servicios clínicos mantenerse al día con los servicios clínicos la la con los servicios clínicos la la con los servicios clínicos la la con los servicios clínicos la con los servicios con los s

🟢 Apps 🌀 Google 🖸 GobiernoUSA.gov:... 🌠 Science.gov: USA.g... 📼 Entire CGP Catalog... 🥤 US Government Pri... ╟ Library of Congress... » Other bookmarks 🗏 Reading

Alzheimer's Disease and Healthy Aging

CDC > Alzheimer's Disease and Healthy Aging Program Home

Alzheimer's Disease and

Home

About Us

Healthy Aging Program

BOLD Infrastructure for + Alzheimer's Act Summary

Alzheimer's Disease and +

Road Map for State and +

O R O E Soda PDF --- A P ENG 4/27/2021

Related Dementias

Local Public Health

Healthy Brain Initiative



Español (Spanish)

A Public Health Priority

The health of caregivers is at risk.

Informal or unpaid caregivers (family members or friends) are the backbone of long-term care provided in people's homes. While some aspects of caregiving may be rewarding, caregivers can also be at increased risk for negative health consequences. These may include stress, depression, difficulty maintaining a healthy



NIA (National institute on Aging)

https://www.nia.nih.gov/

NIA, one of the 27 Institutes and Centers of NIH, leads the federal government in conducting and supporting research on aging and the health and well-being of older people. The Institute seeks to understand the nature of aging and the aging process, and diseases and conditions associated with growing older, in order to extend the healthy, active years of life.

Featured Resources



Recursos en español Encuentra recursos sobre el envejecimiento y la salud.



Connect with NIA
Email or call us for
health or Alzheimer's
information.



Print Publications
Order health
information in print.



Health Professionals Info Access free clinical practice tools and training materials.



Labs at NIARead about NIA's intramural research



Training Opportunities
Training for researchers,
clinicians, students.



Grants & Funding
Get information on
applying for funding



Research Resources Find scientific resources and datasets.

https://www.nia.nih.gov/espanol





Alzheimer y demencia

Aprenda sobre la enfermedad de Alzheimer y las demencias relacionadas obtenga consejos para pacientes y idadores de personas con Alzheimer.



Cuidando a un familiar

Información y recursos sobre el cuidado de una persona con la enfermedad de Alzheimer.



Estudios clínicos

Los estudios clínicos precisan voluntarios. Aprenda cómo puede formar parte de un descubrimiento científico.



Al final de la vida

Infórmese sobre los cuidados al final de



Salud del corazón

Aprenda cómo el corazón cambia con la



<u>Planificación legal y financiera</u>

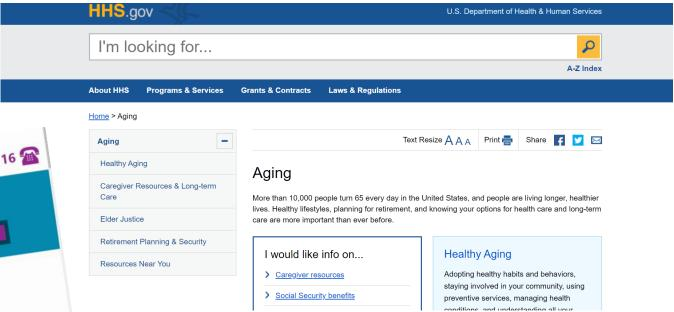
Ponga sus asuntos de salud, legales y



https://www.hhs.gov/aging/index.html

https://eldercare.acl.gov/Public/Index.aspx



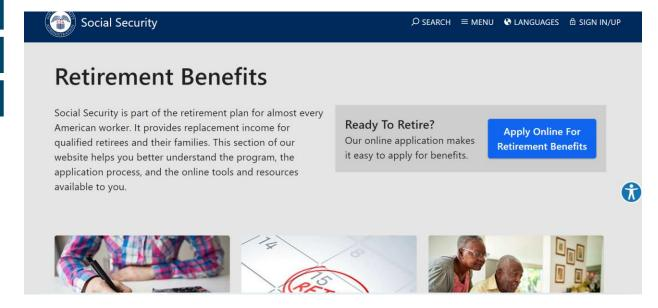




https://www.ssa.gov/benefits/retirement/

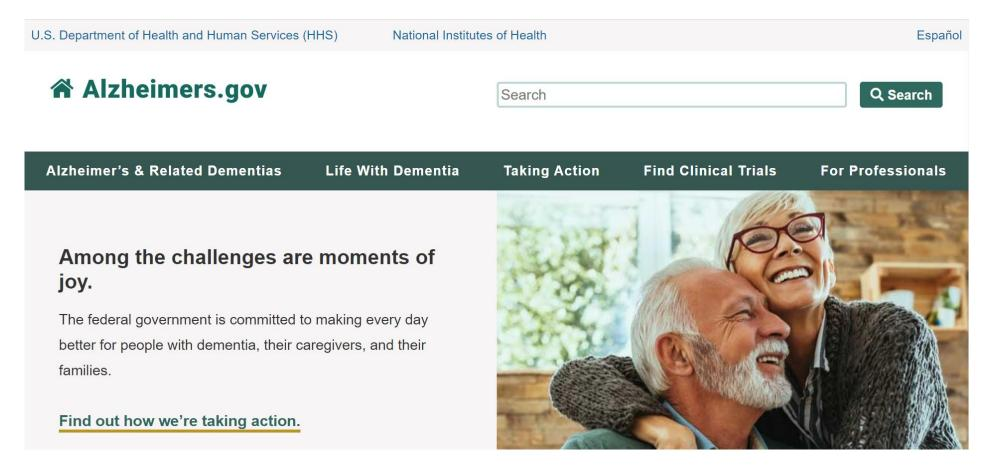
Social Security Information in Other Languages

| Italiano - Italian |
|-------------------------|
| 한국어 - Korean |
| Polski - Polish |
| Português - Portuguese |
| Русский - Russian |
| Tiếng Việt - Vietnamese |
| |





https://www.alzheimers.gov/



More than 5 million Americans, many of them age 65 and older, are estimated to have Alzheimer's disease.

https://youtu.be/0GXv3mHs9AU



https://www.dol.gov/general/topic/discrimination/agedisc



Age Discrimination

| Age Discrimination |
|--|
| Disability |
| Ethnic/National Origin |
| Federal Financial Assistance Programs |
| Immigration |

The <u>Age Discrimination Act of 1975</u> prohibits discrimination on the basis of age in programs and activities receiving federal financial assistance. The Act, which applies to all ages, permits the use of certain age distinctions and factors other than age that meet the Act's requirements. The Age Discrimination Act is enforced by the <u>Civil Rights Center</u>.

The Age Discrimination in Employment Act of 1967 (ADEA) protects certain applicants and employees 40 years of age and older from discrimination on the basis of age in hiring, promotion, discharge, compensation, or terms, conditions or privileges of employment. The ADEA is enforced by the <u>Equal Employment Opportunity Commission</u>.

<u>Section 188 of the Workforce Investment Act of 1998 (WIA)</u> prohibits discrimination against applicants, employees and participants in WIA Title I-financially assisted programs and activities, and programs that are part of the One-Stop system, on

Age Discrimination

https://www.dol.gov/general/topic/discrimination/agedisc

The Age Discrimination in Employment Act of 1967 (ADEA) protects certain applicants and employees 40 years of age and older from discrimination on the basis of age in hiring, promotion, discharge, compensation, or terms, conditions or privileges of employment. The ADEA is enforced by the Equal Employment Opportunity Commission.

Webpages on this Topic

<u>Civil Rights Center</u> - Monitors and enforces the Age Discrimination Act in programs and activities receiving federal financial assistance.

Laws on this Topic

29 USC §621 - Age Discrimination in Employment

29 USC §6101 - Age Discrimination Act of 1975

Regulations on this Topic

29 CFR 37 - Implementation of the Nondiscrimination and Equal Opportunity Provisions of the Workforce Investment Act

29 CFR 1625 - Age Discrimination in Employment Act - Interpretations

29 CFR 1626 - Procedures. Age Discrimination Act

Local and State Sources of Aging Information

Aging Waiver - Department of Human Services

www.dhs.pa.gov/Services/Disabilities-Aging/Pages/Aging-Waiver.aspx

Aging Waiver * (Transitioned to Community HealthChoices) Home and Community-Based Services Waiver for Individuals Ages 60 and Older. **Aging** Home and ...



aging.ohio.gov/wps/portal/gov/aging/home

The Ohio **Department of Aging** fosters sound public policy, research, and initiatives that benefit older Ohioans. Resources. The Ohio **Department of** ...

Aging Commission of the Mid-South | Shelby County, TN ...

www.shelbycountytn.gov/3433/Aging-Commission-of-the-Mid-South

The **Aging** Network originated from the Older Americans Act of 1965 legislation and thrives today with funds provided by the United States ...







- **▶** ABOUT
- **▶ NEWS & EVENTS**
- ▼ RESEARCH & PROGRAMS

 PILOT GRANT PROGRAM

DATA USER NETWORK

- **▶ MEMBER SERVICES**
- ► PEOPLE UMAC

DONATE C

Home > Research & Programs > Data User Network

NETWORK FOR DATA-INTENSIVE RESEARCH ON AGING

The Network for Data-Intensive Research on Aging (NDIRA) will support an emerging interdisciplinary community of scientists using novel collections of cross-sectional, longitudinal, and contextual data for research on population aging. NDIRA will bring established scholars of aging together with scholars new to the field and introduce them to data that are fundamental to understanding health outcomes at older ages. By fostering communication and collaboration, as well as providing hands-on assistance in data management and analysis, we will contribute to both the talent pool and the data resource pool for addressing the demography and economics of aging.

HOW TO JOIN

https://lcc.umn.edu/research-programs/network?utm_source=IPUMS+Emails&utm_campaign=2594361673-EMAIL CAMPAIGN 2019 05 31 07 13 COPY 01&utm_medium=email&utm_term=0_a679127ff0-2594361673-21400969

Let's Go Live

https://catalog.gpo.gov/



https://www.census.gov/library/visualizations/2020/demo/aging_story_map.html



https://www.nia.nih.gov/



https://www.alzheimers.gov/

https://www.ssa.gov/benefits/retirement/

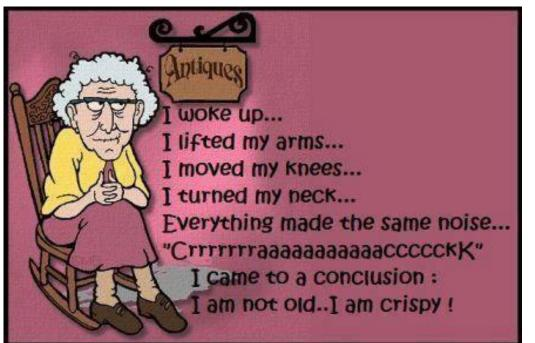


Thanks for listening

Age is an issue of mind over matter. If you don't mind, it doesn't matter. Mark Twain

It's not the years in your life that count.
It's the life in your years!

be Lincoln)





YOUNG AT HEART Slightly older in other places.

www.cafepress.com/GeezerShop